


Truck-mounted concrete pump

BSF 20-4.11 H

.15 i LS

Output up to 150 m³/h
Delivery pressure up to 85 bar*





Note: Standard version. Dimensions and weights depend on truck, pump model and equipment.

Dimensions in mm. Example based on Mercedes Benz Arocs 2636 with a 15 i LS core pump.

For illustration only.

Technical data

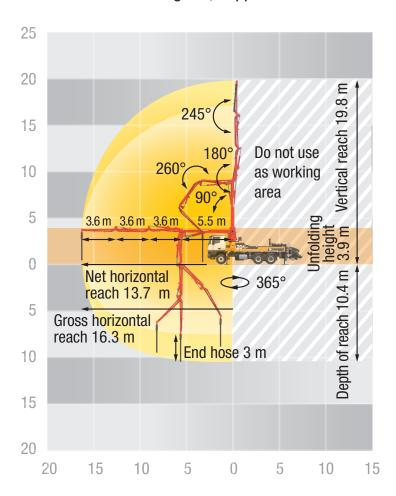
Boom M 20-4				
Sections			4	
Reach height		m	19.8	
Horizontal reach	gross	m	16.3	
	net	m	13.7	
Reach depth max.		m	10.4	
Unfolding height		m	3.9**	
End hose length		m	3	
Folding system			ZR	
Delivery line			DN 125	

Pump	BSF	.11 H	.15 i LS *
Output	m³/h	110	150
Delivery pressure	bar	78	85
Strokes	1/min.	32	24
Delivery cylinder	Ø mm	230	250
Stroke	mm	1400	2100

Delivery line boom max. 85 bar. All data maximum theoretical.

^{*} for CE markets only ** Unfolding height depending on the frame height of the vehicle

Reach information diagram, Support



Delivery scope standard equipment

Support

Full support system

Support plates (4x), in 2 magazines Swivel support plates Control systems EOC 2.0 (Ergonic Output Control) Ergonic 3 Ergonic Graphic Display 9,7" incl. Ergonic diagnosis interface Radio remote control with display Core pump / Hopper Agitator rotation automatic, dep. on pump direction Agitator safety switch off (RFID) Hinged elbow with cleaning port Rubber collar on concrete hopper Spectacle wear plate DURO 22 Steps left and right, zinc-plated

Wash-out port lid with locked slide pin

Operating position at hopper to drain water pipe Water tank filling, one-sided, left Water outlet on hopper, for small quantities (1/2") Water pump, 160 l/min 25 bar Water tank 700 l Delivery line Deck delivery line in boom delivery line quality Delivery line PROLINE 2000 (2-layer) End hose 3 m DN125 Safety

Cleaning hose 8 m+2 m incl. bracket and nozzle

Compressed air connection, rear side

Container for sponge balls

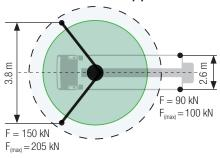
Guardrail right side

Towing eye

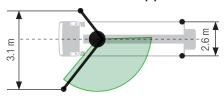
Mushroom button for horn, yellow

Cleaning

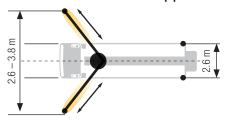
Standard - Full support



OSS* - One-side support



iSC** - Full-flexible support



Dimensions can differ depending on configuration. Support width based on center of support leg. Diameter of swivel plate 270 mm.

- * non EEA, no CE marking
- ** EEA, CE marking

Lighting

Control box lighting, LED

Control points lighting, LED

Hopper lighting, LED

Light for illumination pump and water box, LED

Miscellaneous

Centralized lubrication system, electrical, incl. A-Joint

Delivery line elbows 45° extended on both sides, reduced

Delivery note box, plastic

Operating instruction and spare parts manual (1x paper, 1x CD-ROM)

Paintwork Putzmeister standard

Side panel right/left foldable, 400 mm

Tool kit

See quotation for exact serial delivery scope.

Comprehensive range of options available on request.

Putzmeister Concrete Pumps GmbH | P.O. Box 2152 | 72629 Aichtal | Tel. +49 7127 599-0 | Fax +49 7127 599-520 | pmw@putzmeister.com Right to make amendments reserved | © by Putzmeister | All rights reserved | Printed in Germany | 2308

Connections for hydraulic emergency supply (boom)